# **400RXMD DriveSure pumps**

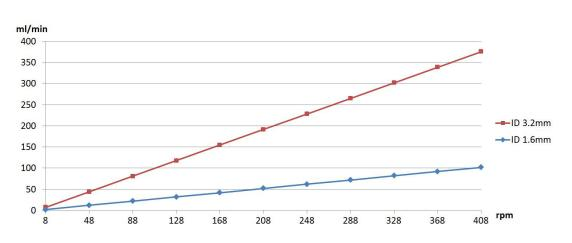
#### **FEATURES**

- Three different pumphead pressure settings up to 6 bar (87psi) back pressure, with flow rates up to 400 ml/min
- Optional customised pressure setting for optimal performance
- Flow direction arrows for user guidance and transparent safety guard for visible running detection
- 8rpm to 408rpm speed range ability with our purpose designed and manufactured gearbox
- Drive noise level lower than 46dB @ 1m well suited for medical applications
- Easy to fit, set up and control via 0-10V or 4-20mA (optional)
- Provides a low cost of ownership, single supplier and a guaranteed plug and play solution
- Drive component conforms to UL 61010-1

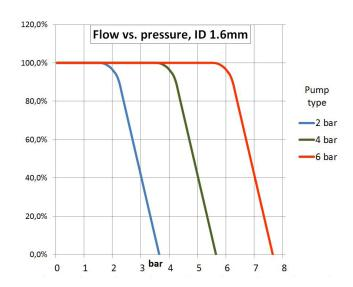
Watson-Marlow...Innovation in Full Flow

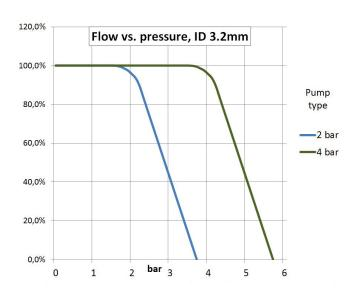
### PERFORMANCE





#### Pressure performance

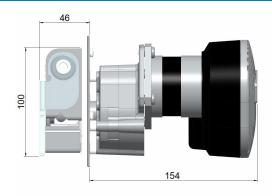




Pressure performance is valid for standard pumps with Tygon E3603 at 200rpm



#### **DIMENSIONS**





Dimensions in [mm]

# **SPECIFICATIONS**

Pump type	Single channel pump	
Motor type	DriveSure	
Recommended use	Continuous or intermittent applications	
Motor speed - Brushless DriveSure	8 - 408rpm	
Operation	CW or CCW	
Supply voltage	24V DC	
Brushes	None	
Operating temperature	+5 to +40C (+40F to +104F)	
Weight	1,95kg (4.3lb)	

# **MATERIALS OF CONSTRUCTION**

Component	Material			
Housing				
Track	Anodised aluminium			
Rotor				
Rollers				
Tube holder	1			
Track holder	Stainless steel			
Shafts				
Springs	]			
Safety lid	Acrylic glass			
Plain bearings	Acetal			
Direction of flow vs. rotation				
CW CCW				

Electrical parameters					
Standard Motor	Min. power (W)	Max. power (W)	Current consumption		
DriveSure	15W @ 2 bar ID 1.6mm	25W @ 4 bar ID 3.2mm	Continuous 1A, peak 3.1A		

#### **ORDER INFORMATION**

RXMD		
Part number	Product description	
040.TW27.031	400DS/RXMD CW 1.6mm 2 bar	
040.TW27.032	400DS/RXMD CW 1.6mm 4 bar	
040.TW27.033	400DS/RXMD CW 1.6mm 6 bar	
040.TW27.011	400DS/RXMD CCW 1.6mm 2 bar	
040.TW27.012	400DS/RXMD CCW 1.6mm 4 bar	
040.TW27.013	400DS/RXMD CCW 1.6mm 6 bar	
040.TW27.034	400DS/RXMD CW 3.2mm 2 bar	
040.TW27.035	400DS/RXMD CW 3.2mm 4 bar	
040.TW27.014	400DS/RXMD CCW 3.2mm 2 bar	
040.TW27.015	400DS/RXMD CCW 3.2mm 4 bar	

Tube ordering codes				
Bore/wall	Tygon E-LFL	E3603 (PVC)		
1.6mm/1.6mm	E-LFL.0016.016	E3603.016.16		
3.2mm/1.6mm		E3603.032.16		

For additional details, download the complete DriveSure Brochure, available at <a href="https://www.wmdrivesure.com">www.wmdrivesure.com</a> or contact your local OEM Salesperson.